
Using the Exhibitor Hub

The Exhibitor Hub is the new one-stop portal for all important exhibitor resources.

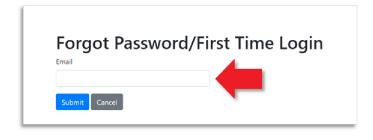
- Update company description and select categories.
- View checklist, deadlines, important links.
- Access key resources, including:
 - Rules and regulations
 - o Exhibitor Approved Contractor (EAC) Form
 - Insurance requirements
 - o Exhibitor Service Manual

First time login instructions

- Go to: https://advancedtextilesexpo2025.smallworldlabs.com/home
- Click Login
- Click Forgot password

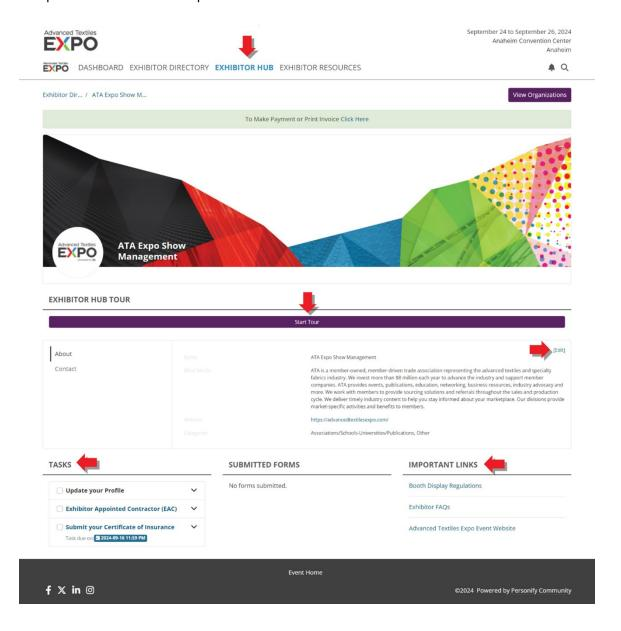


- Enter the email on file with show management. Your company's Expo Primary Contact, Expo Secondary Contact, and Expo Invoice Contact (entered when reserving booth online) all have access. *Unsure which email is used? Contact events@textiles.org*.
- Email will be sent from admin@smallworldlabs.com with the subject "Reset Your Password" *Please note this may take several minutes for you to receive your link.*
- Click Reset Password link in email to securely set your own password for the Exhibitor Hub portal.



Once logged in

- Click "EXHIBITOR HUB" in the top navigation to take a tour for a step-by-step overview of the portal.
- Click [Edit] next to your company name to update your profile information.
- Complete tasks and review important links.



Continue to check back as we add additional resources!

Questions? Contact your Account Manager or events@textiles.org.